



Please download the latest datasheet of CFWLA455KJFA-B0 from the official website of Murata Manufacturing

Co., Ltd.

http://www.murata.com/en-us/products/productdetail?partno=CFWLA455KJFA-B0

CFWLA455KJFA-B0



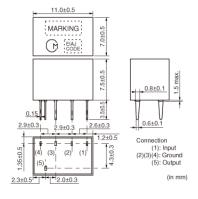






Appearance & Shape







Features

Note: This datasheet may be out of date

Ceramic filter CFWLAseries are low profile high selectivity ceramic filters, which use 6 elements in ladder form. They are best suitable to high-class transceivers, cordless telephones and amateur radios.

Features

- 1. Low profile, high selectivity
- 2. Available bandwidths are B to J as standard
- 3. Easily mountable on any PC board
- 4. Operating temperature range: -20 to +80 (degrees C), Storage temperature range: -40 to +85 (degrees C)



Other Usage

Communication Equipment



Packaging Information

Packaging	Specifications	Minimum Order Quantity
-B0	Bulk	150

1 of 3

Attention

1. This datasheet is downloaded from the website of Murata Manufacturing Co., Ltd. Therefore, it's specifications are subject to change or our products in it may be discontinued without advance notice. Please check with our sales representatives or product engineers before ordering.

2. This datasheet has only typical specifications because there is no space for detailed specifications.

Therefore, please review our product specifications or consult the approval sheet for product specifications before ordering



URL: http://www.murata.com/

Last updated :2017/04/19

Note: This datasheet may be out of date

Please download the latest datasheet of CFWLA455KJFA-B0 from the official website of Murata Manufacturing

$\underline{\text{Co., Ltd.}} \\ \text{http://www.murata.com/en-us/products/productdetail?partno=CFWLA455KJFA-B0} \\$

CFWLA455KJFA-B0



Operating Temperature Range	-20°C to 80°C	
Shape	Lead	
Elements	6	
Center Frequency	455.0kHz	
Nominal Center Value	Yes	
6dB Bandwidth	fn±2.0kHzmin.	
Stop Bandwidth	7.5kHz	
Area of Stop Bandwidth	[within 50dB]	
Stop Band Attenuation	60dB[within fn±100kHz]	
Insertion Loss	7.0dB[at minimum loss point]	
Ripple	2.0dB[within fn±1.5kHz]	
Input/Output Impedance	2000Ω	

2 of 3

Attention

1. This datasheet is downloaded from the website of Murata Manufacturing Co., Ltd. Therefore, it's specifications are subject to change or our products in it may be discontinued without advance notice. Please check with our sales representatives or product engineers before ordering. 2.This datasheet has only typical specifications because there is no space for detailed specifications.

Therefore, please review our product specifications or consult the approval sheet for product specifications before ordering



URL: http://www.murata.com/

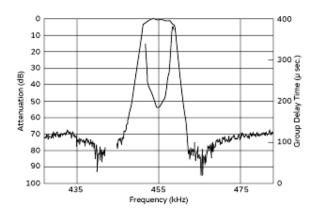
Note: This datasheet may be out of date.

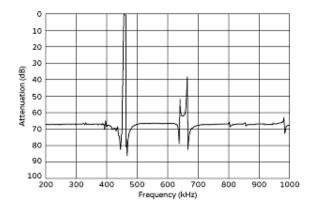
Please download the latest datasheet of CFWLA455KJFA-B0 from the official website of Murata Manufacturing.

Co., Ltd. http://www.murata.com/en-us/products/productdetail?partno=CFWLA455KJFA-B0

CFWLA455KJFA-B0

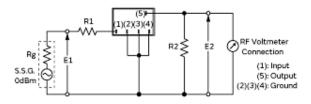






Frequency Characteristics

Spurious Response



Rg+R1=R2=Input/Output Impedance

Measurement Circuit

3 of 3

Attention

1. This datasheet is downloaded from the website of Murata Manufacturing Co., Ltd. Therefore, it's specifications are subject to change or our products in it may be discontinued without advance notice. Please check with our sales representatives or product engineers before ordering.

2. This datasheet has only typical specifications because there is no space for detailed specifications.

Therefore, please review our product specifications or consult the approval sheet for product specifications before ordering



URL: http://www.murata.com/

Mouser Electronics

Authorized Distributor

Click to View Pricing, Inventory, Delivery & Lifecycle Information:

Murata:

CFWLA455KJFA-B0