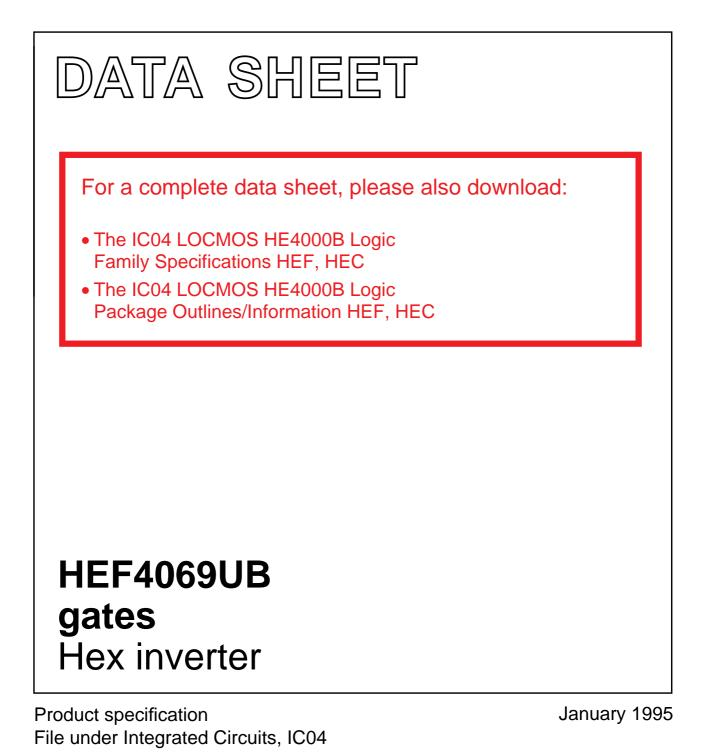
# INTEGRATED CIRCUITS

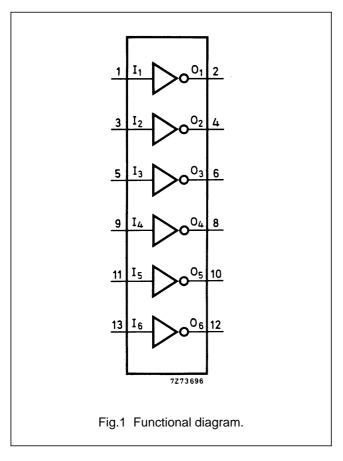


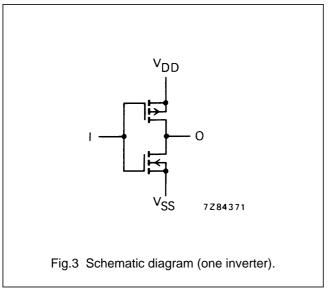
PHILIPS

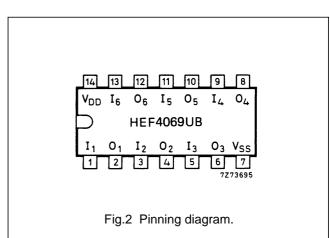
# HEF4069UB gates

### DESCRIPTION

The HEF4069UB is a general purpose hex inverter. Each of the six inverters is a single stage.







HEF4069UBP(N):	14-lead DIL; plastic			
	(SOT27-1)			
HEF4069UBD(F):	14-lead DIL; ceramic (cerdip)			
	(SOT73)			
HEF4069UBT(D):	14-lead SO; plastic			
	(SOT108-1)			
(): Package Designator North America				

#### FAMILY DATA, I<sub>DD</sub> LIMITS category GATES

See Family Specifications for  $V_{IH}\!/V_{IL}$  unbuffered stages

### Product specification

# HEF4069UB gates

### AC CHARACTERISTICS

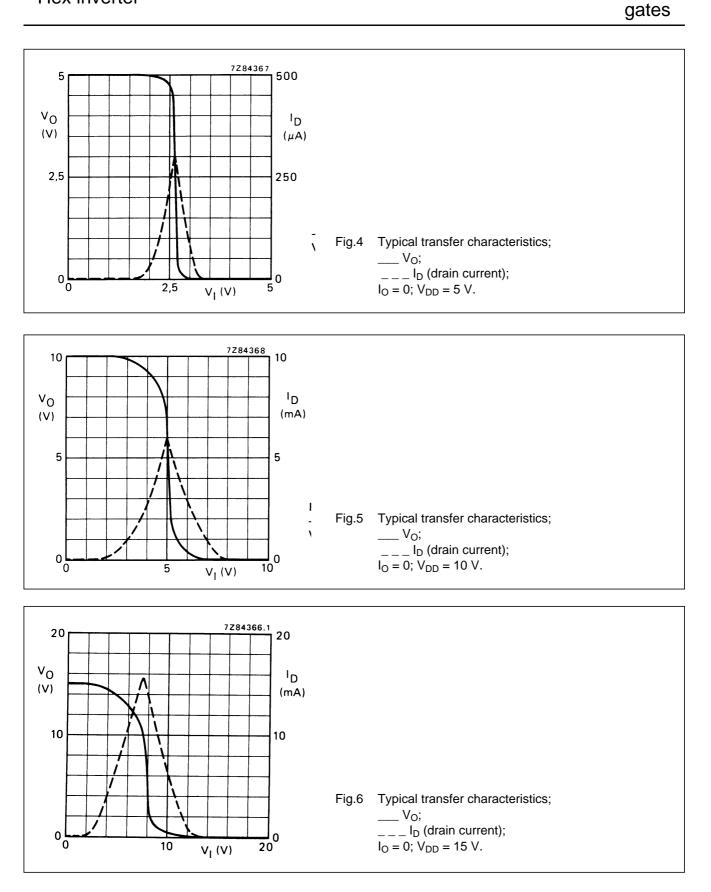
 $V_{SS}$  = 0 V;  $T_{amb}$  = 25 °C;  $C_L$  = 50 pF; input transition times  $\leq$  20 ns

	V <sub>DD</sub> V	SYMBOL	TYP.	MAX.	TYPICAL EXTRAPOLATION FORMULA
Propagation delays	5		45	90 ns	18 ns + (0,55 ns/pF) C <sub>L</sub>
$I_n \to O_n$	10	t <sub>PHL</sub>	20	40 ns	9 ns + (0,23 ns/pF) C <sub>L</sub>
HIGH to LOW	15		15	25 ns	7 ns + (0,16 ns/pF) C <sub>L</sub>
	5		40	80 ns	13 ns + (0,55 ns/pF) C <sub>L</sub>
LOW to HIGH	10	t <sub>PLH</sub>	20	40 ns	9 ns + (0,23 ns/pF) C <sub>L</sub>
	15		15	30 ns	7 ns + (0,16 ns/pF) C <sub>L</sub>
Output transition times	5		60	120 ns	10 ns + (1,0 ns/pF) C <sub>L</sub>
HIGH to LOW	10	t <sub>THL</sub>	30	60 ns	9 ns + (0,42 ns/pF) C <sub>L</sub>
	15		20	40 ns	6 ns + (0,28 ns/pF) C <sub>L</sub>
	5		60	120 ns	10 ns + (1,0 ns/pF) C <sub>L</sub>
LOW to HIGH	10	t <sub>TLH</sub>	30	60 ns	9 ns + (0,42 ns/pF) C <sub>L</sub>
	15		20	40 ns	6 ns + (0,28 ns/pF) C <sub>L</sub>

	V <sub>DD</sub> V	TYPICAL FORMULA FOR P ( $\mu$ W)	
Dynamic power	5	$600 \text{ f}_{\text{i}} + \Sigma \text{ (f}_{\text{o}}\text{C}_{\text{L}}) \times \text{V}_{\text{DD}}^2$	where
dissipation per	10	$4~000~f_i + \Sigma~(f_oC_L) \times V_{DD}{}^2$	$f_i = input freq. (MHz)$
package (P)	15	22 000 f <sub>i</sub> + $\Sigma$ (f <sub>o</sub> C <sub>L</sub> ) × V <sub>DD</sub> <sup>2</sup>	$f_o = output freq. (MHz)$
			$C_L$ = load capacitance (pF)
			$\sum (f_o C_L) = sum of outputs$
			$V_{DD}$ = supply voltage (V)

HEF4069UB

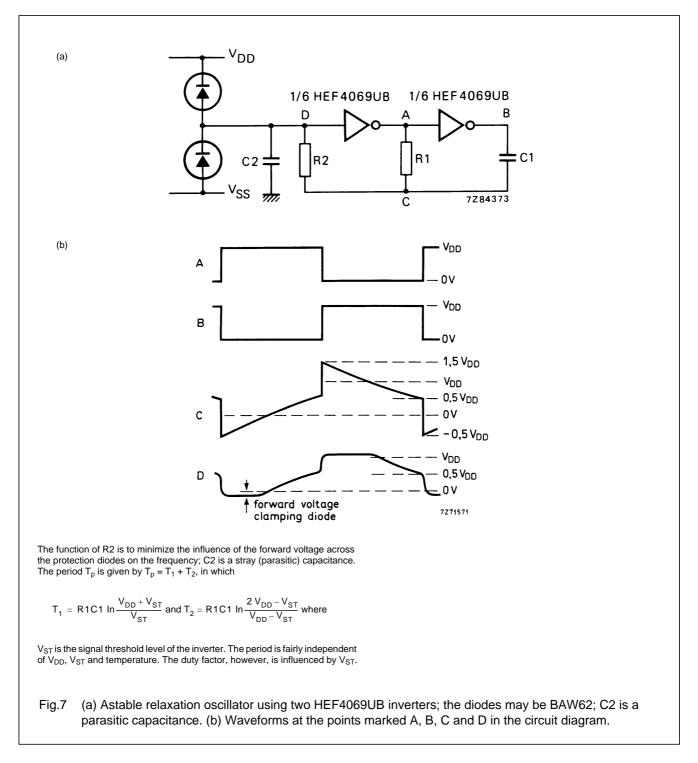
## Hex inverter



#### **APPLICATION INFORMATION**

Some examples of applications for the HEF4069UB are shown below.

In Fig.7 an astable relaxation oscillator is given. The oscillation frequency is mainly determined by R1C1, provided R1 << R2 and R2C2 << R1C1.



# HEF4069UB gates

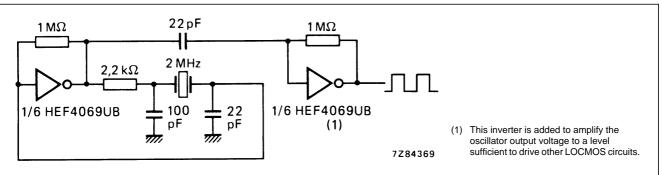
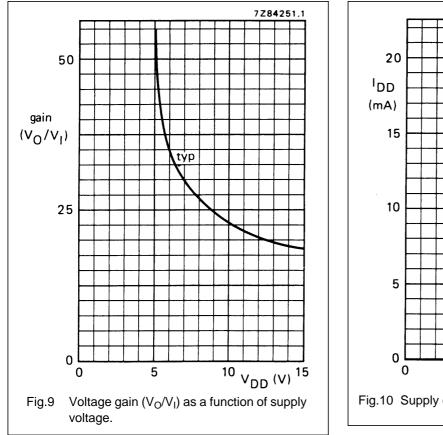
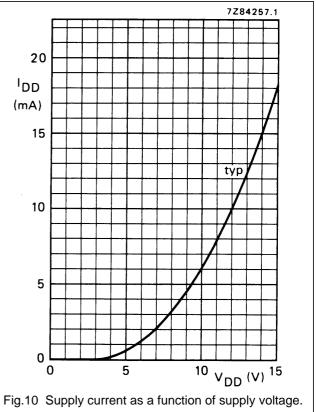
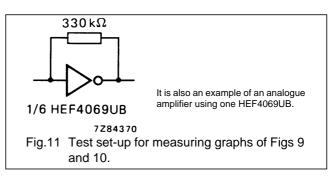


Fig.8 Crystal oscillator for frequencies up to 10 MHz, using two HEF4069UB inverters.







## HEF4069UB gates

