



# SCA3100-D07 3-AXIS HIGH PERFORMANCE ACCELEROMETER WITH DIGITAL SPI INTERFACE

#### **Features**

- 3.3V supply voltage
- ±6 g measurement range
- 3-axis measurement XYZ directions
- ±70mg offset accuracy over temp range
- Internal temperature sensor
- SPI digital interface
- Enhanced self diagnostics features
- Size 7.6 x 3.3 x 8.6 mm (w x h x l)
- Qualified according to AEC-Q100 standard
- Package, pin-out and SPI protocol compatible with VTI digital accelerometer product family
- RoHS compliant Dual Flat Lead (DFL) plastic package suitable for lead free soldering process and SMD mounting
- Proven capacitive 3D-MEMS technology

### **Applications**

SCA3100-D07 is targeted to automotive applications with high stability requirements and vibration robustness. Typical applications include

- Electronic Stability Control (ESC)
- Hill Start Aid (HSA)
- Electronic Parking Brake (EPB)
- Roll Over
- Suspension
- Inclination
- · Integrated inertial measurement
- Industrial applications

## **General Description**

SCA3100-D07 is a high performance two axis accelerometer component based on VTI capacitive 3D-MEMS technology. The component integrates high accuracy micromechanical acceleration sensing together with a flexible SPI digital interface. Dual Flat Lead (DFL) housing of the component guarantees robust operation over the product lifetime.

SCA3100-D07 is designed, manufactured and tested for high stability, reliability and quality requirements of automotive applications. The accelerometer has extremely stable output over wide range of temperature, humidity and mechanical noise. The component is qualified against AEC-Q100 standard and has several advanced self diagnostics features. The DFL housing is suitable for SMD mounting and the component is compatible with RoHS and ELV directives.

SCA3100-D07 is a part of VTI digital accelerometer family and fully compatible with single axis accelerometers (SCA800 series) and other multi axis accelerometers (SCA2100 series and SCA3100 series).



## **Performance Characteristics**

Vdd=3.3 V and ambient temperature unless otherwise specified.

Parameter	Condition				
		Min	Тур	Max	Units
Analog and digital Vdd		3.0	, ,,	3.6	V
Current consumption	Active mode		3	5	mA
	Power down mode		0.05		mA
Measurement range A)	Measurement axes (XYZ)	-6		6	g
Saturation warning limit B)	Measurement axes (XYZ)		6.3		g
Operating temperature		-40		125	°C
Offset total error <sup>C)</sup>	Temperature range -40 +125 °C	-100		100	mg
	RT 25 °C ±5°C	-50		50	mg
Offset temperature dependency D)	Temperature range -40 +125 °C	-70		70	mg
Sensitivity	13 bit output		650		Count/g
Total sensitivity error		-3		3	% FS
Linearity error	+1g1g range	-20		20	mg
	+3g+1g, -1g3g	-40		40	mg
	+5g+3g, -3g5g	-60		60	mg
Cross-Axis sensitivity				±3.5	%
Zero acceleration output	2-complement		0		Counts
Amplitude response E)	-3dB frequency	30		55	Hz
Noise				10	mg RMS
Power on setup time			2222	0.1	S
Output data rate			2000	<b>5</b> 0	Hz
Output load				50	pF
SPI clock rate				8	MHz
ESD protection	Human Body Model			2 1	kV
Majatura appaitivity laval	Charged Device Model			Т	kV
Moisture sensitivity level Mechanical shock	IPC/JEDEC J-STD-020C, Level 3			20 000	0
ID register value	Customer readable ID register (27bay)		C4	20 000	g
ib register value	Customer readable ID register (27hex)		U4		

Range defined as ball sphere  $\sqrt{x^2+y^2+z^2} \le 6g$ 

See figure 4.

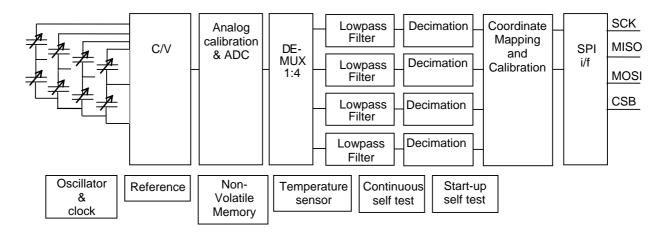


Figure 1. SCA3100-D07 Block diagram

See product family specification for details on SAT-bit handling

Includes offset deviation from 0g value including calibration error and change over lifetime, temperature and supply voltage.

Offset dependency due to temperature. Value is a relative value and has not to be centered to zero.



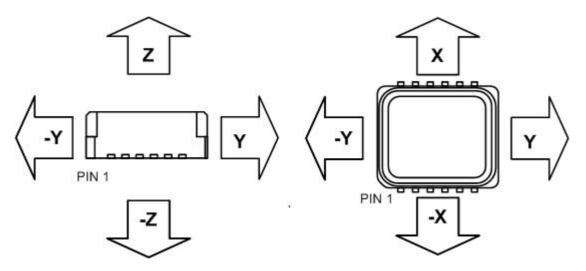


Figure 2. Accelerometer measuring directions

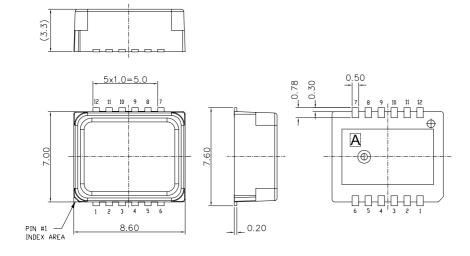


Figure 3. Housing dimensions



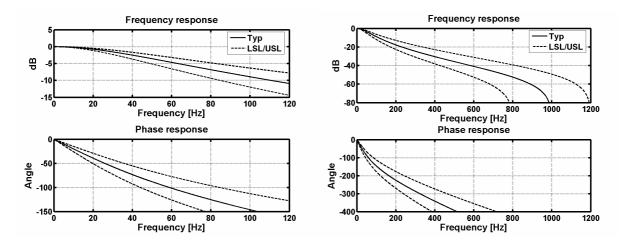


Figure 4. Frequency and phase response curves

## **Document Change Control**

Author	Approved by
TVi	
Department/Role	
ABU / Product Manager	

Rev.	Date	Change Description	Author	Reviewed by	ECN
Α	16.1.2008	Document release	TVi	MiA, TOS, VL	
В	20.11.2008	Datasheet updated after validation	TVi	TOS, VNu, JJP	3974
		testing			