

Vishay Semiconductors

High Brightness LED, Ø 5 mm Untinted Non-Diffused



DESCRIPTION

The VLC.51.. series is a clear, non diffused 5 mm LED for high end applications where supreme luminous intensity and a very small emission angle is required.

These lamps with clear untinted plastic case utilize the highly developed ultrabright AllnGaP technology.

The very small viewing angle of these devices provide a very high luminous intensity.

PRODUCT GROUP AND PACKAGE DATA

• Product group: LED

Package: 5 mm

• Product series: power

Angle of half intensity: ± 9°

FEATURES

- · Untinted non diffused lens
- Utilizing ultrabright AllnGaP technology
- · Very high luminous intensity
- Very small emission angle
- High operating temperature:
 T_j (chip junction temperature) up to 125 °C for AllnGaP devices
- Luminous intensity and color categorized for each packing unit
- ESD-withstand voltage: up to 2 kV according to JESD22-A114-B
- Lead (Pb)-free component
- Component in accordance to RoHS 2002/95/EC and WEEE 2002/96/EC
- Automotive qualified AEC-Q101

APPLICATIONS

- · Interior and exterior lighting
- Outdoor LED panels, displays
- Instrumentation and front panel indicators
- Central high mounted stop lights (CHMSL) for motor vehicles
- Replaces incandescent lamps
- Traffic signals and signs
- Light guide design

PARTS TABLE		
PART	COLOR, LUMINOUS INTENSITY	TECHNOLOGY
VLCS5130	Red, I _V > 7500 mcd (typ. 25 000 mcd)	AllnGaP on Si

Vishay Semiconductors



ABSOLUTE MAXIMUM RATINGS ¹⁾ VLCS5130				
PARAMETER	TEST CONDITION	SYMBOL	VALUE	UNIT
Reverse voltage ²⁾		V _R	5	V
DC Forward current	$T_{amb} \le 85^{\circ}C$	I _F	50	mA
Surge forward current	t _p ≤ 10 μs	I _{FSM}	0.1	A
Power dissipation		P _V	150	mW
Junction temperature		T _j	125	°C
Operating temperature range		T _{amb}	- 40 to + 100	°C
Storage temperature range		T _{stg}	- 40 to + 100	°C
Soldering temperature	$t \le 5$ s, 2 mm from body	T _{sd}	260	°C
Thermal resistance junction/ ambient		R _{thJA}	300	K/W

Note:

- 1) $T_{amb} = 25$ °C, unless otherwise specified
- 2) Driving the LED in reverse direction is suitable for short term application

OPTICAL AND ELECTRICAL CHARACTERISTICS 1) VLCS5130, RED							
PARAMETER	TEST CONDITION	PART	SYMBOL	MIN.	TYP.	MAX.	UNIT
Luminous intensity 2)	I _F = 50 mA	VLCS5130	I _V	7500	25 000		mcd
Dominant wavelength (3)	$I_F = 50 \text{ mA}$		λ_{d}	620	624	630	nm
Peak wavelength	I _F = 50 mA		λ_{p}		631		nm
Spectral bandwidth at 50 % I _{rel max} .	I _F = 50 mA		Δλ		18		nm
Angle of half intensity	I _F = 50 mA		φ		± 9		deg
Forward voltage ⁴⁾	I _F = 50 mA		V _F		2.2	3.0	V
Reverse voltage	I _R = 10 μA		V_{R}	5			V
Temperature coefficient of V _F	I _F = 50 mA		TC _{VF}		- 2		mV/K
Temperature coefficient of λ_d	I _F = 50 mA		TCλ _d		0.05		nm/K

Note:

 $^{^{4)}}$ Forward voltages are tested at a current pulse duration of 1 ms and a tolerance of \pm 0.05 V

LUMINOUS INTENSITY CLASSIFICATION			
GROUP	LIGHT INTENSITY (mcd)		
GROOP	MIN.	MAX.	
MM	7500	15 000	
NN	10 000	20 000	
PP	13 500	27 000	
QQ	18 000	36 000	
RR	24 000	48 000	
SS	32 000	64 000	
П	43 000	86 000	
UU	57 500	115 000	

Note:

Luminous intensity is tested at a current pulse duration of 25 ms and an accuracy of \pm 11 %.

The above type numbers represent the order groups which include only a few brightness groups. Only one group will be shipped on each reel (there will be no mixing of two groups on each reel).

In order to ensure availability, single brightness groups will not be orderable.

In a similar manner for colors where wavelength groups are measured and binned, single wavelength groups will be shipped in any one reel. In order to ensure availability, single wavelength groups will not be orderable.

 $^{^{1)}}$ T_{amb} = 25 °C, unless otherwise specified

²⁾ In one packing unit $I_{Vmax}/I_{Vmin.} \le 2.0$

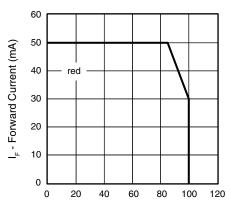
 $^{^{3)}}$ Wavelengths are tested at a current pulse duration of 25 ms and a tolerance of \pm 1 nm





TYPICAL CHARACTERISTICS

T_{amb} = 25 °C, unless otherwise specified



 $_{\rm 16710_2}$ $_{\rm amb}$ - Ambient Temperature (°C)

Figure 1. Max. Permissible Forward Current vs.
Ambient Temperature

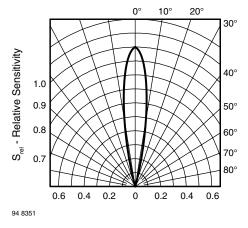


Figure 2. Relative Intensity vs. Angular Displacement

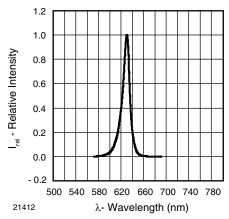


Figure 3. Relative Intensity vs. Wavelength

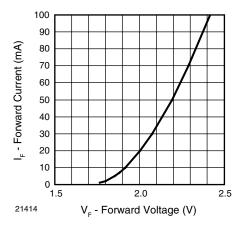


Figure 4. Forward Current vs. Forward Voltage

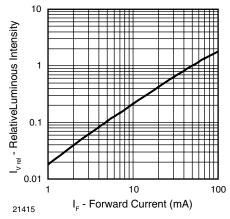


Figure 5. Relative Luminous Intensity vs. Forward Current

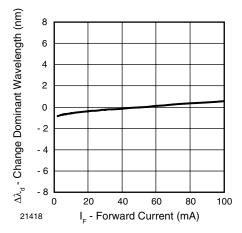


Figure 6. Change of Dominant Wavelength vs. Forward Current

Vishay Semiconductors



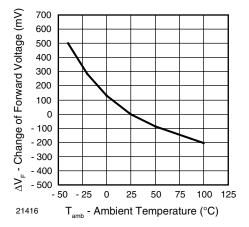


Figure 7. Change of Forward Voltage vs. Ambient Temperature

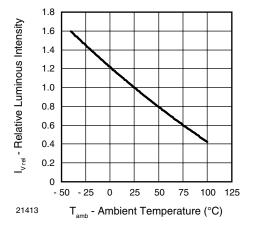


Figure 8. Relative Luminous Intensity vs. Ambient Temperature

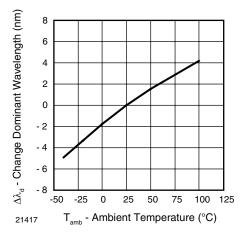
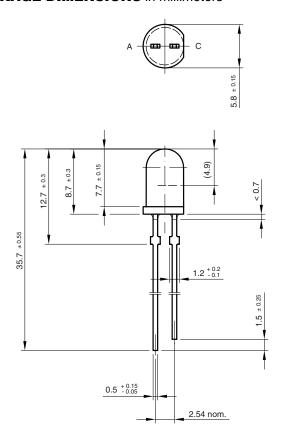


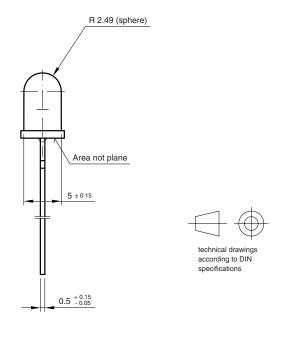
Figure 9. Change of Dominant Wavelength vs.
Ambient Temperature





PACKAGE DIMENSIONS in millimeters





6.544-5258.09-4 Issue: 2; 08.11.99

15909

VLCS5130

Vishay Semiconductors



Ozone Depleting Substances Policy Statement

It is the policy of Vishay Semiconductor GmbH to

- 1. Meet all present and future national and international statutory requirements.
- 2. Regularly and continuously improve the performance of our products, processes, distribution and operating systems with respect to their impact on the health and safety of our employees and the public, as well as their impact on the environment.

It is particular concern to control or eliminate releases of those substances into the atmosphere which are known as ozone depleting substances (ODSs).

The Montreal Protocol (1987) and its London Amendments (1990) intend to severely restrict the use of ODSs and forbid their use within the next ten years. Various national and international initiatives are pressing for an earlier ban on these substances.

Vishay Semiconductor GmbH has been able to use its policy of continuous improvements to eliminate the use of ODSs listed in the following documents.

- 1. Annex A, B and list of transitional substances of the Montreal Protocol and the London Amendments respectively
- Class I and II ozone depleting substances in the Clean Air Act Amendments of 1990 by the Environmental Protection Agency (EPA) in the USA
- 3. Council Decision 88/540/EEC and 91/690/EEC Annex A, B and C (transitional substances) respectively.

Vishay Semiconductor GmbH can certify that our semiconductors are not manufactured with ozone depleting substances and do not contain such substances.

We reserve the right to make changes to improve technical design and may do so without further notice.

Parameters can vary in different applications. All operating parameters must be validated for each customer application by the customer. Should the buyer use Vishay Semiconductors products for any unintended or unauthorized application, the buyer shall indemnify Vishay Semiconductors against all claims, costs, damages, and expenses, arising out of, directly or indirectly, any claim of personal damage, injury or death associated with such unintended or unauthorized use.

Vishay Semiconductor GmbH, P.O.B. 3535, D-74025 Heilbronn, Germany



Vishay

Disclaimer

All product specifications and data are subject to change without notice.

Vishay Intertechnology, Inc., its affiliates, agents, and employees, and all persons acting on its or their behalf (collectively, "Vishay"), disclaim any and all liability for any errors, inaccuracies or incompleteness contained herein or in any other disclosure relating to any product.

Vishay disclaims any and all liability arising out of the use or application of any product described herein or of any information provided herein to the maximum extent permitted by law. The product specifications do not expand or otherwise modify Vishay's terms and conditions of purchase, including but not limited to the warranty expressed therein, which apply to these products.

No license, express or implied, by estoppel or otherwise, to any intellectual property rights is granted by this document or by any conduct of Vishay.

The products shown herein are not designed for use in medical, life-saving, or life-sustaining applications unless otherwise expressly indicated. Customers using or selling Vishay products not expressly indicated for use in such applications do so entirely at their own risk and agree to fully indemnify Vishay for any damages arising or resulting from such use or sale. Please contact authorized Vishay personnel to obtain written terms and conditions regarding products designed for such applications.

Product names and markings noted herein may be trademarks of their respective owners.

Revision: 18-Jul-08

Document Number: 91000 www.vishay.com