

Vishay Semiconductors

Ultrabright LED, \varnothing 5 mm Untinted Non-Diffused



DESCRIPTION

The TLCY.581. is a clear, non diffused 5 mm LED for high end applications where supreme luminous intensity and a very small emission angle is required.

These lamps with clear untinted plastic case utilize the highly developed ultrabright AlInGaP OMA technology.

The very small viewing angle of these devices provide a very high luminous intensity.

FEATURES

- Untinted non diffused lens
- Utilizing ultrabright AllnGaP and OMA technology
- Very high luminous intensity
- Very small emission angle
- High operating temperature: T_j (chip junction temperature) up to 125 °C for AllnGaP devices
- Luminous intensity and color categorized for each packing unit
- ESD-withstand voltage: 2 kV acc. to MIL STD 883 D, Method 3015.7 for AllnGaP
- Lead (Pb)-free device

PRODUCT GROUP AND PACKAGE DATA

- Product group: LED
- Package: 5 mm
- Product series: power
- Angle of half intensity: ± 4°

APPLICATIONS

- · Interior and exterior lighting
- Outdoor LED panels, displays
- · Instrumentation and front panel indicators
- Replaces incandescent lamps
- Traffic signals and signs
- Light guide design

PARTS TABLE				
PART	COLOR, LUMINOUS INTENSITY	TECHNOLOGY		
TLCY5810	Yellow, $I_V \ge 10000$ mcd	AllnGaP on Si		

ABSOLUTE MAXIMUM RATINGS ¹⁾ TLCY581.					
PARAMETER	TEST CONDITION	PART	SYMBOL	VALUE	UNIT
Reverse voltage			V _R	5	V
DC Forward current	$T_{amb} \le 85^{\circ}C$		١ _F	50	mA
Surge forward current	t _p ≤ 10 μs	TLCY5810	I _{FSM}	0.1	А
Power dissipation		TLCY5810	P _V	150	mW
Junction temperature		TLCY5810	Тj	125	°C
Operating temperature range			T _{amb}	- 40 to + 100	°C
Storage temperature range			T _{stg}	- 40 to + 100	°C
Soldering temperature	$t \le 5$ s, 2 mm from body		T _{sd}	260	°C
Thermal resistance junction/ ambient			R _{thJA}	300	K/W

Note:

¹⁾ $T_{amb} = 25$ °C, unless otherwise specified



TLCY 581.

Vishay Semiconductors



PARAMETER	TEST CONDITION	PART	SYMBOL	MIN	TYP.	MAX	UNIT
Luminous intensity 2)	I _F = 50 mA	TLCY5810	۱ _۷	10000			mcd
Dominant wavelength	I _F = 50 mA		λ_d	585	590	597	nm
Peak wavelength	I _F = 50 mA		λ _p		593		nm
Spectral bandwidth at 50 % I _{rel max}	I _F = 50 mA		Δλ		17		nm
Angle of half intensity	I _F = 50 mA		φ		± 4		deg
Forward voltage	l _F = 50 mA		V _F		2.2	3.0	V
Reverse voltage	I _R = 10 μA		V _R	5			V
Temperature coefficient of V _F	l _F = 50 mA		TC _{VF}		- 3.5		mV/K
Temperature coefficient of λ_d	I _F = 50 mA		TCλ _d		0.1		nm/K

Note:

 $^{1)}$ T $_{amb}$ = 25 °C, unless otherwise specified $^{2)}$ in one Packing Unit $I_{Vmax}/I_{Vmin} \leq 2.0$

LUMINOUS INTENSITY CLASSIFICATION			
GROUP	LIGHT INTENSITY (MCD)/LUMINOUS FLUX (MLM)		
GROOP	MIN	MAX	
MM	7500	15000	
NN	10000	20000	
PP	13500	27000	
QQ	18000	36000	
RR	24000	48000	
SS	32000	64000	
TT	43000	86000	
UU	57500	115000	

TYPICAL CHARACTERISTICS

T_{amb} = 25 °C, unless otherwise specified

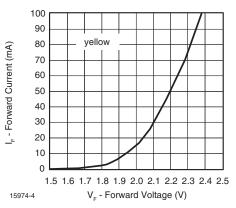


Figure 1. Forward Current vs. Forward Voltage

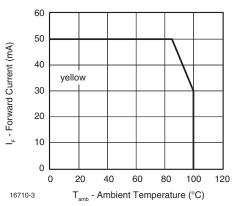


Figure 2. Forward Current vs. Ambient Temperature



TLCY 581. Vishay Semiconductors

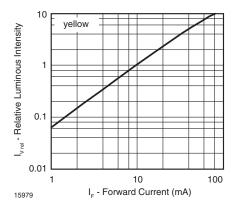


Figure 3. Relative Luminous Flux vs. Forward Current

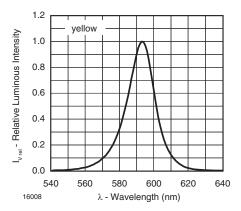


Figure 4. Relative Intensity vs. Wavelength

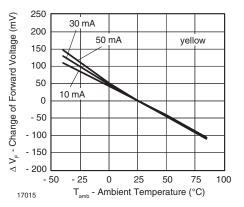


Figure 5. Forward Voltage vs. Ambient Temperature

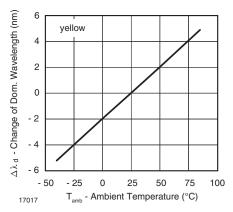


Figure 6. Dominant Wavelength vs. Ambient Temperature

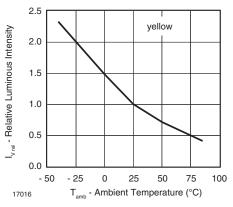


Figure 7. Relative Luminous Intensity vs. Ambient Temperature

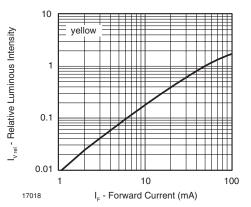


Figure 8. Relative Luminous Intensity vs. Forward Current

TLCY 581.

Vishay Semiconductors



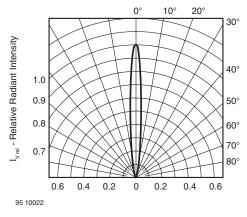
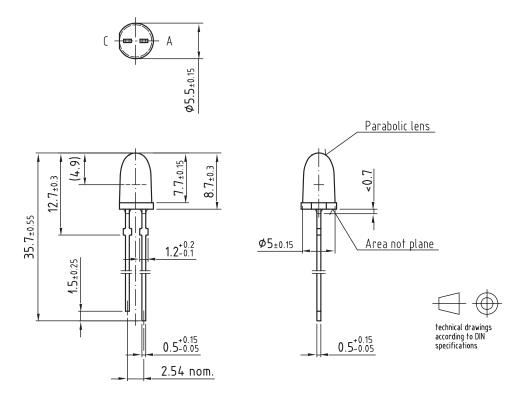


Figure 9. Relative Luminous Intensity

PACKAGE DIMENSIONS in millimeters



Drawing-No.: 6.544-5310.01-4 Issue: 2; 04.07.03 95 11476

> Document Number 84721 Rev. 1.0, 25-Sep-07



Ozone Depleting Substances Policy Statement

It is the policy of Vishay Semiconductor GmbH to

- 1. Meet all present and future national and international statutory requirements.
- 2. Regularly and continuously improve the performance of our products, processes, distribution and operating systems with respect to their impact on the health and safety of our employees and the public, as well as their impact on the environment.

It is particular concern to control or eliminate releases of those substances into the atmosphere which are known as ozone depleting substances (ODSs).

The Montreal Protocol (1987) and its London Amendments (1990) intend to severely restrict the use of ODSs and forbid their use within the next ten years. Various national and international initiatives are pressing for an earlier ban on these substances.

Vishay Semiconductor GmbH has been able to use its policy of continuous improvements to eliminate the use of ODSs listed in the following documents.

- 1. Annex A, B and list of transitional substances of the Montreal Protocol and the London Amendments respectively
- 2. Class I and II ozone depleting substances in the Clean Air Act Amendments of 1990 by the Environmental Protection Agency (EPA) in the USA
- 3. Council Decision 88/540/EEC and 91/690/EEC Annex A, B and C (transitional substances) respectively.

Vishay Semiconductor GmbH can certify that our semiconductors are not manufactured with ozone depleting substances and do not contain such substances.

We reserve the right to make changes to improve technical design and may do so without further notice.

Parameters can vary in different applications. All operating parameters must be validated for each customer application by the customer. Should the buyer use Vishay Semiconductors products for any unintended or unauthorized application, the buyer shall indemnify Vishay Semiconductors against all claims, costs, damages, and expenses, arising out of, directly or indirectly, any claim of personal damage, injury or death associated with such unintended or unauthorized use.

Vishay Semiconductor GmbH, P.O.B. 3535, D-74025 Heilbronn, Germany



Vishay

Disclaimer

All product specifications and data are subject to change without notice.

Vishay Intertechnology, Inc., its affiliates, agents, and employees, and all persons acting on its or their behalf (collectively, "Vishay"), disclaim any and all liability for any errors, inaccuracies or incompleteness contained herein or in any other disclosure relating to any product.

Vishay disclaims any and all liability arising out of the use or application of any product described herein or of any information provided herein to the maximum extent permitted by law. The product specifications do not expand or otherwise modify Vishay's terms and conditions of purchase, including but not limited to the warranty expressed therein, which apply to these products.

No license, express or implied, by estoppel or otherwise, to any intellectual property rights is granted by this document or by any conduct of Vishay.

The products shown herein are not designed for use in medical, life-saving, or life-sustaining applications unless otherwise expressly indicated. Customers using or selling Vishay products not expressly indicated for use in such applications do so entirely at their own risk and agree to fully indemnify Vishay for any damages arising or resulting from such use or sale. Please contact authorized Vishay personnel to obtain written terms and conditions regarding products designed for such applications.

Product names and markings noted herein may be trademarks of their respective owners.