3.2X1.6mm SMD CHIP LED LAMP

Blue

Part Number: KPC-3216PBC-A



ATTENTION OBSERVE PRECAUTIONS FOR HANDLING **ELECTROSTATIC**

DISCHARGE SENSITIVE **DEVICES**

Features

- 3.2X1.6mm SMT LED, 1.1mm THICKNESS.
- LOW POWER CONSUMPTION.
- WIDE VIEWING ANGLE.
- IDEAL FOR BACKLIGHT AND INDICATOR.
- VARIOUS COLORS AND LENS TYPES AVAILABLE.
- PACKAGE: 2000PCS / REEL .
- MOISTURE SENSITIVITY LEVEL: LEVEL 3.
- RoHS COMPLIANT.

Description

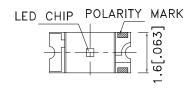
The Blue source color devices are made with InGaN on SiC Light Emitting Diode.

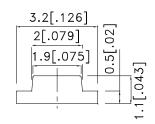
Static electricity and surge damage the LEDS.

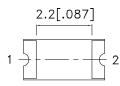
It is recommended to use a wrist band or anti-electrostatic glove when handling the LEDs.

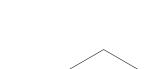
All devices, equipment and machinery must be electrically grounded.

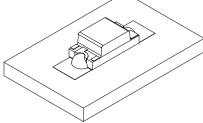
Package Dimensions











- 1.All dimensions are in millimeters (inches).
- 2. Tolerance is $\pm 0.2 (0.008")$ unless otherwise noted.
- 3. Specifications are subject to change without notice.4. The device has a single mounting surface. The device must be mounted according to the specifications.





PAGE: 1 OF 4 SPEC NO: DSAF3471 **REV NO: V.5** DATE: JUL/04/2007 APPROVED: WYNEC **CHECKED: Allen Liu** DRAWN: Y.L.LI ERP: 1203003781

Selection Guide

Part No.	Dice Lens Type		Iv (mcd) [2] @ 20mA		Viewing Angle [1]
		,	Min.	Тур.	201/2
KPC-3216PBC-A	Blue (InGaN)	WATER CLEAR	18	60	120°

- 1. θ1/2 is the angle from optical centerline where the luminous intensity is 1/2 the optical centerline value. 2. Luminous intensity/ luminous Flux: +/-15%.

Electrical / Optical Characteristics at TA=25°C

Symbol	Parameter	Device	Тур.	Max.	Units	Test Conditions
λpeak	Peak Wavelength	Blue	468		nm	IF=20mA
λD [1]	Dominant Wavelength	Blue	470		nm	IF=20mA
Δλ1/2	Spectral Line Half-width	Blue	21		nm	IF=20mA
С	Capacitance	Blue	100		pF	VF=0V;f=1MHz
VF [2]	Forward Voltage	Blue	3.2	4	V	IF=20mA
lR	Reverse Current	Blue		10	uA	V _R =5V

- 1.Wavelength: +/-1nm.
- 2. Forward Voltage: +/-0.1V.

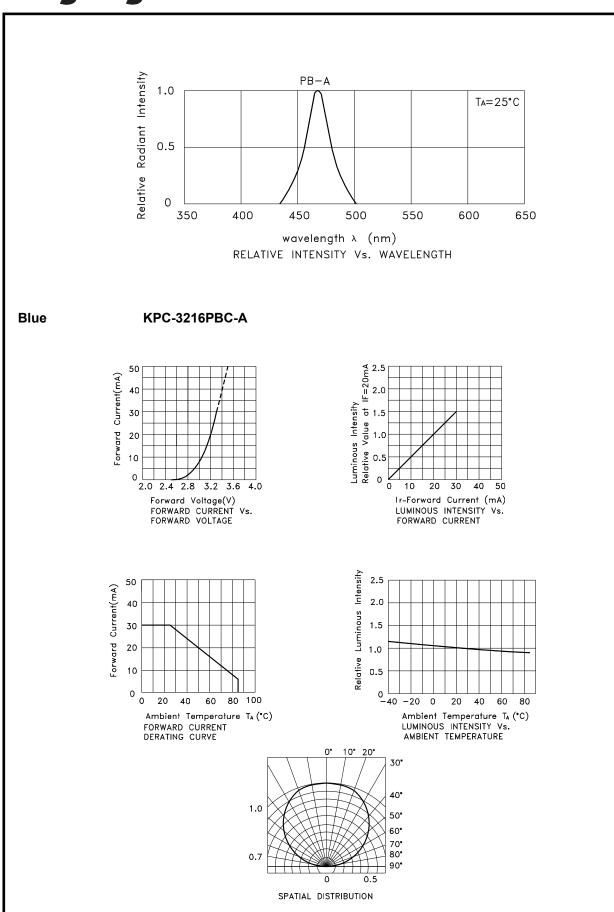
Absolute Maximum Ratings at TA=25°C

Parameter	Blue	Units	
Power dissipation	120	mW	
DC Forward Current	30	mA	
Peak Forward Current [1]	100	mA	
Reverse Voltage	5	V	
Operating Temperature	-40°C To +85°C		
Storage Temperature	-40°C To +85°C		

Note:

1. 1/10 Duty Cycle, 0.1ms Pulse Width.

SPEC NO: DSAF3471 **REV NO: V.5** DATE: JUL/04/2007 PAGE: 2 OF 4 APPROVED: WYNEC **CHECKED: Allen Liu** DRAWN: Y.L.LI ERP: 1203003781

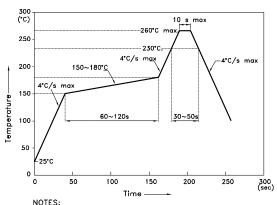


SPEC NO: DSAF3471 REV NO: V.5 DATE: JUL/04/2007 PAGE: 3 OF 4

APPROVED: WYNEC CHECKED: Allen Liu DRAWN: Y.L.LI ERP: 1203003781

KPC-3216PBC-A

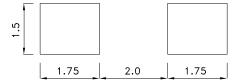
Reflow Soldering Profile For Lead-free SMT Process.



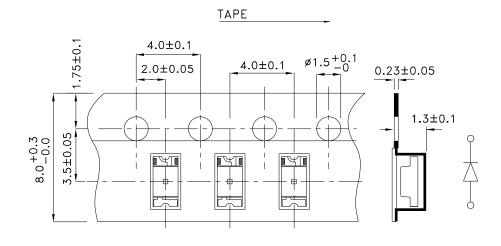
- NOTES:

 1.We recommend the reflow temperature 245°C(+/-5°C).The maximum soldering temperature should be limited to 260°C. 2.Don't cause stress to the epoxy resin while it is exposed to high temperature.
 3.Number of reflow process shall be 2 times or less.

Recommended Soldering Pattern (Units: mm; Tolerance: ± 0.1)



Tape Specifications (Units: mm)



SPEC NO: DSAF3471 APPROVED: WYNEC

REV NO: V.5 CHECKED: Allen Liu DATE: JUL/04/2007 DRAWN: Y.L.LI

PAGE: 4 OF 4 ERP: 1203003781