International TOR Rectifier

Data Sheet No. PD10061 revE

Series PVT212 & PbF

Microelectronic Power IC HEXFET® Power MOSFET Photovoltaic Relay Single Pole, Normally Open, 0-150V, 550mAAC / 825mA DC

General Description

The PVT212 Series Photovoltaic Relay is a single-pole, normally open solid-state relay that can replace electromechanical relays in many applications. It utilizes International Rectifier`s proprietary HEXFET power MOSFET as the output switch, driven by an integrated circuit photovoltaic generator of novel construction. The output switch is controlled by radiation from a GaAlAs light emitting diode (LED) which is optically isolated from the photovoltaic generator.

These SSRs are specifically designed for industrial control and peripheral telecom applications. Series PVT212 Relays are packaged in a 6-lead molded DIP package with either thru-hole or surface mount ('gull-wing`) terminals. It iss available in standard plastic shipping tubes or on tape-and-reel. Please refer to part identification information

Features

- HEXFET Power MOSFET output
- Bounce-free operation
- 4,000 V_{RMS} I/O isolation
- Very low on-resistance (R_{DD-ON})
- Linear AC/DC operation
- Solid-State Reliability
- UL recognized
- ESD Tolerance:

4000V Human Body Model 500V Machine Model


Applications

- Control of AC (up to 90 VAC) industrial loads
- Control of DC industrial loads up to +/-120 VDC
- Telecom line switching

Part Identification

PVT212 & PbF thru-hole PVT212S & PbF surface-mount

PVT212S-T & PbF surface-mount, Tape and Reel



(HEXFET is the registered trademark for International Rectifier Power MOSFETs)

Electrical Specifications (TA = +25°C unless otherwise specified)

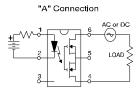
INPUT CHARACTERISTICS	Limits	Units
Minimum Control Current (see figure 1)	5.0	mA
Maximum Control Current for Off-State Resistance	0.4	mA
Control Current Range (Caution: current limit input LED, see figure 5)	5.0 to 25	mA
Maximum Reverse Voltage	6.0	V

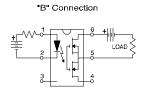
OUTPUT CHARACTERISTICS	Limits	Units
Operating Voltage Range	0 to ±150	V peak
Maximum Load Current @ T _A =+40°C 5mA Control (see figure 1)		
A Connection	550	mA
B Connection	600	mA
C Connection	825	mA
Maximum On-State Resistance @TA=+25°C		
100mA Pulsed Load, 5mA Control (see figures 2 & 3)		
A Connection	0.75	Ω
B Connection	0.40	Ω
C Connection	0.25	Ω
Max. pulsed Load Current @Ta=+25°C, 10mA Control (10mS @ 10% duty cycle)	1200	mA
Maximum Off-State Leakage @T _A =+25°C, ±150V	1.0	μA
Maximum Turn-On Time @Ta=+25°C (see figures 6 & 7)		
For 50mA, 100 V _{DC} load, 10mA Control (5mS pulse width @ 50% duty cycle)	3.0	ms
Maximum Turn-Off Time @T _A =+25°C (see figures 6 & 7)		
For 50mA, 100 V _{DC} load, 10mA Control (5mS pulse width @ 50% duty cycle)	0.5	ms
Maximum Output Capacitance @ 50V _{DC} , f=1MHz (Cout, see figure 8)	100	pF

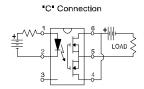
GENERAL CHARACTERISTICS		Limits	Units
Minimum Dielectric Strength, Input-Output		4000	V_{RMS}
Minimum Insulation Resistance, Input-Output		10 ¹²	Ω
Maximum Capacitance, Input-Output Vd=0V, f=1MF	łz	1.0	pF
Maximum Pin Soldering Temperature (10 seconds m	naximum)	+260	
Ambient Temperature Range:	Operating	-40 to +85	.€
	Storage	-40 to +100	

International Rectifier does not recommend the use of this product in aerospace, avionics, military or life support applications. Users of this International Rectifier product in such applications assume all risks of such use and indemnify International Rectifier against all damages resulting from such use.

Connection Diagrams







Series PVT212 & PbF



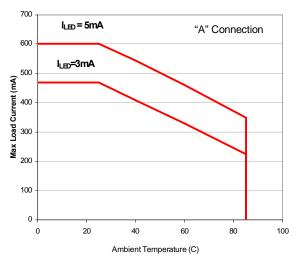
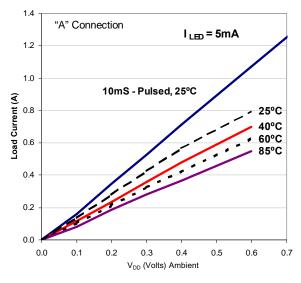


Figure 1. Typical Current Derating Curves

Figure 2. Typical On Characteristics





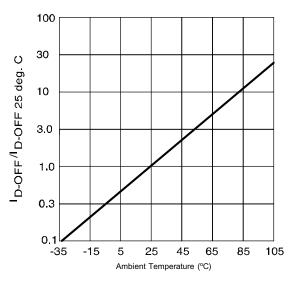
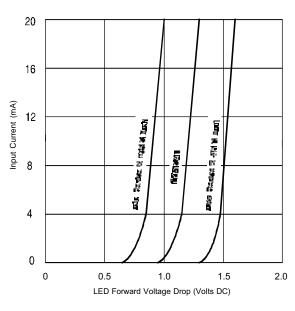


Figure 4. Typical Normalized Off-State Leakage

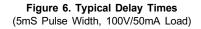
Series PVT212 & PbF

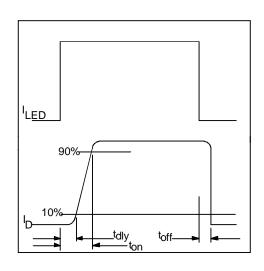


10.0 "A" Connection
Toly
Toly
Toly
Tolf

1.0 15

Figure 5. Input Characteristics (Current Controlled)





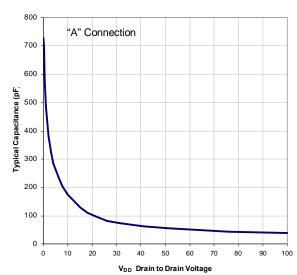
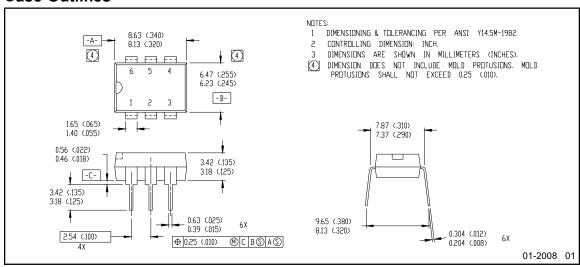
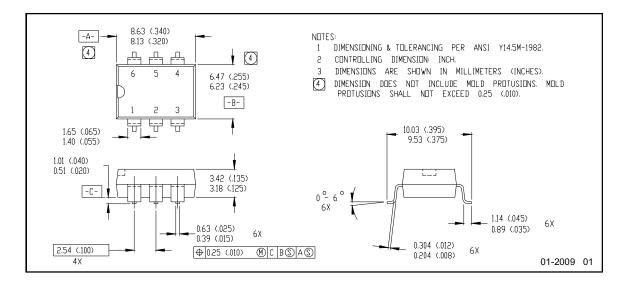


Figure 7. Delay Time Definitions

Figure 8. Typical Output Capacitance

Case Outlines





International TOR Rectifier

IR WORLD HEADQUARTERS: 233 Kansas St., El Segundo, California 90245 Tel: (310) 252-7105
This product has been designed and qualified for the Industrial market.

Data and specifications subject to change without notice. 2/2008