

### 2.0x1.25mm SMD CHIP LED LAMP

Part Number: KP-2012CGCK

Green

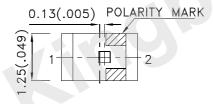
#### **Features**

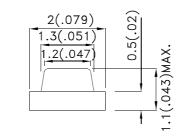
- 2.0mmx1.25mm SMT LED,1.1mm thickness.
- Low power consumption.
- Wide viewing angle.
- Ideal for backlight and indicator.
- Various colors and lens types available.
- Package: 2000pcs / reel.
- Moisture sensitivity level : level 3.
- RoHS compliant.

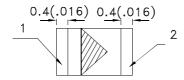
### **Description**

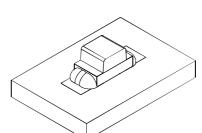
The Green source color devices are made with AlGalnP on GaAs substrate Light Emitting Diode.

# **Package Dimensions**









- 1. All dimensions are in millimeters (inches).
  2. Tolerance is ±0.1(0.004") unless otherwise noted.
- 3. The specifications, characteristics and technical data described in the datasheet are subject to change without prior notice.

  4. The device has a single mounting surface. The device must be mounted according to the specifications.

SPEC NO: DSAB1331 **REV NO: V.18B DATE: DEC/29/2011** PAGE: 1 OF 5 APPROVED: WYNEC **CHECKED: Allen Liu** DRAWN: C.H.Han ERP: 1203000095

### **Selection Guide**

| Part No.    | Dice            | Lens Type   | lv (mcd) [2]<br>@ 20mA |      | Viewing<br>Angle [1] |
|-------------|-----------------|-------------|------------------------|------|----------------------|
|             |                 | 2.          | Min.                   | Тур. | 201/2                |
| KP-2012CGCK | Green (AlGaInP) | Water Clear | 20                     | 50   | 120°                 |

#### Notes:

- 1. θ1/2 is the angle from optical centerline where the luminous intensity is 1/2 of the optical peak value. 2. Luminous intensity/ luminous Flux: +/-15%.
- 3. Luminous intensity value is traceable to the CIE127-2007 compliant national standards.

# Electrical / Optical Characteristics at TA=25°C

| Symbol | Parameter                | Device | Тур. | Max. | Units | Test Conditions    |
|--------|--------------------------|--------|------|------|-------|--------------------|
| λpeak  | Peak Wavelength          | Green  | 574  | 10   | nm    | IF=20mA            |
| λD [1] | Dominant Wavelength      | Green  | 570  |      | nm    | IF=20mA            |
| Δλ1/2  | Spectral Line Half-width | Green  | 20   |      | nm    | IF=20mA            |
| С      | Capacitance              | Green  | 15   |      | pF    | VF=0V;f=1MHz       |
| VF [2] | Forward Voltage          | Green  | 2.1  | 2.5  | V     | IF=20mA            |
| lR     | Reverse Current          | Green  |      | 10   | uA    | V <sub>R</sub> =5V |

#### Notes:

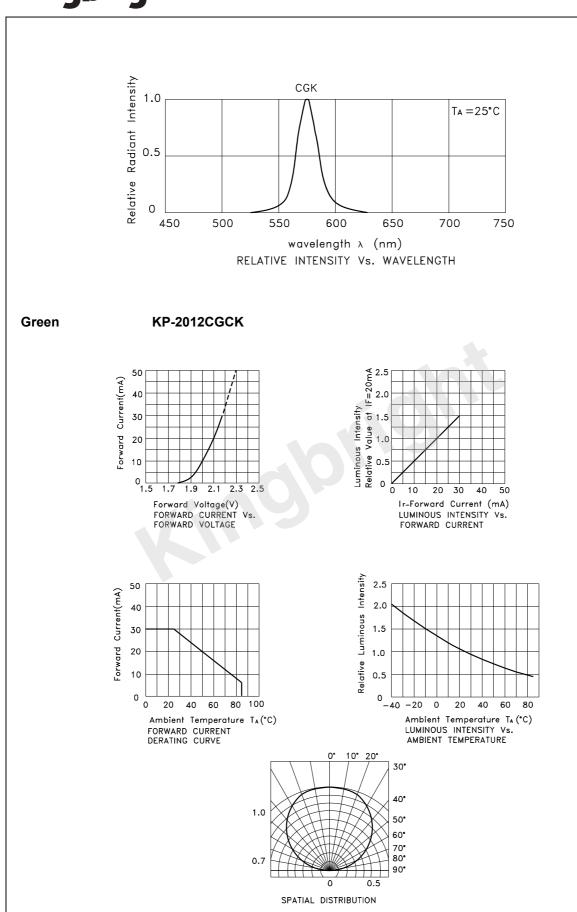
- 1.Wavelength: +/-1nm. 2. Forward Voltage: +/-0.1V.
- 3. Wavelength value is traceable to the CIE127-2007 compliant national standards.

# Absolute Maximum Ratings at TA=25°C

| Parameter                | Green          | Units |  |
|--------------------------|----------------|-------|--|
| Power dissipation        | 75             | mW    |  |
| DC Forward Current       | 30             | mA    |  |
| Peak Forward Current [1] | 150            | mA    |  |
| Reverse Voltage          | 5              | V     |  |
| Operating Temperature    | -40°C To +85°C |       |  |
| Storage Temperature      | -40°C To +85°C |       |  |

Note: 1. 1/10 Duty Cycle, 0.1ms Pulse Width.

SPEC NO: DSAB1331 **REV NO: V.18B DATE: DEC/29/2011** PAGE: 2 OF 5 **APPROVED: WYNEC CHECKED: Allen Liu** DRAWN: C.H.Han ERP: 1203000095



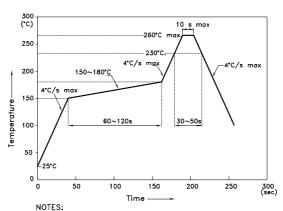
 SPEC NO: DSAB1331
 REV NO: V.18B
 DATE: DEC/29/2011
 PAGE: 3 OF 5

 APPROVED: WYNEC
 CHECKED: Allen Liu
 DRAWN: C.H.Han
 ERP: 1203000095

### KP-2012CGCK

Reflow soldering is recommended and the soldering profile is shown below. Other soldering methods are not recommended as they might cause damage to the product.

Reflow Soldering Profile For Lead-free SMT Process.



- NOTES:

  1.We recommend the reflow temperature 245°C(+/-5°C). The maximum soldering temperature should be limited to 260°C.

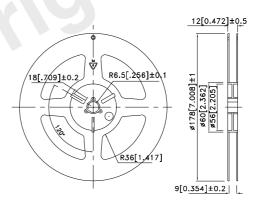
  2.Don't cause stress to the epoxy resin while it is exposed to high temperature.

  3.Number of reflow process shall be 2 times or less.

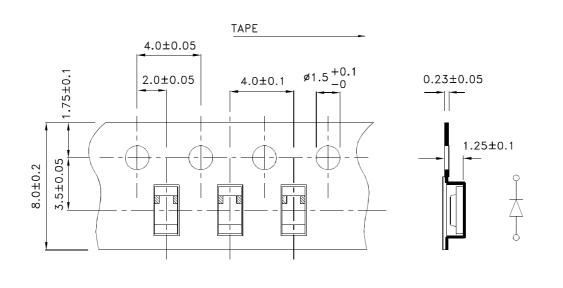
## **Recommended Soldering Pattern** (Units: mm; Tolerance: ± 0.1)



### **Reel Dimension**



**Tape Dimensions** (Units: mm)

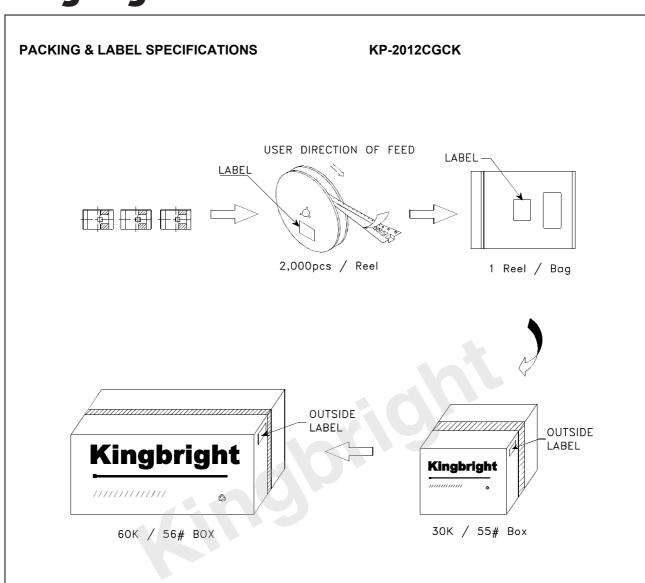


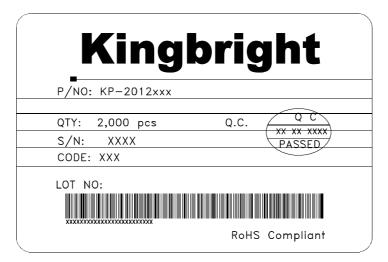
SPEC NO: DSAB1331 **APPROVED: WYNEC** 

**REV NO: V.18B CHECKED: Allen Liu** 

**DATE: DEC/29/2011** DRAWN: C.H.Han

PAGE: 4 OF 5 ERP: 1203000095





SPEC NO: DSAB1331 APPROVED: WYNEC REV NO: V.18B CHECKED: Allen Liu DATE: DEC/29/2011 DRAWN: C.H.Han PAGE: 5 OF 5 ERP: 1203000095